

www.tts-martin.sk

MARTIN POWER MP 250

Output ratings		
Prime power - PRP	250 kVA / 200 kW	
Standby power - ESP	275 kVA / 220 kW	
Current	361 A	
Voltage	400 V / 230 V	
Frequency	50 Hz	
Voltage system	TN-C	



Prime power - PRP

These ratings are applicable for supplying continuous electrical power. There is no limitation to the hours of operation and this model can supply 10% overload power for 1 hour in 6 hours.

Standby power - ESP

These ratings are applicable for supplying continuous electrical power (at variable load) in the event of a utility power failure. No overload is permitted on these ratings. Maximum 500 operating hours per year are allowed with maximum continuous work for 300

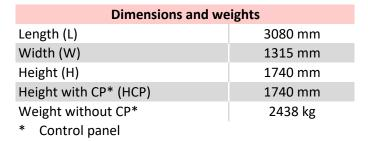
Basic information		
Engine brand	FPT - IVECO	
Engine model	N67 TE8W	
Emission limit	-	
Speed	1500 min-1	
Control panel current	400 A (- A)	
AMF5, M1, P1 (AMF1)		
Standard fuel tank capacity	500 l	

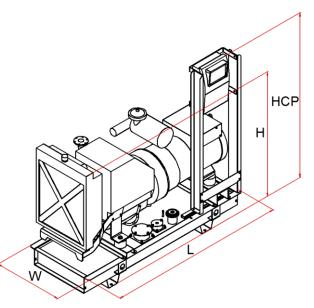
Available alternators	
Mecc Alte	ECO38-1L/4
Sincro	SK 250 LS
Marelli	MJB 250 LB 4
WEG	AG10 250 SI20AI

Available alternators		
Mecc Alte	ECO38-1L/4	
Sincro	SK 250 LS	
Marelli	MJB 250 LB 4	
WEG	AG10 250 SI20AI	

]
j
2

- TBD To be defined later
- All pictures are for informational purposes only
- We reserve the right to change the specification without notice









MARTIN POWER

MP 250 I

Genset details		
Consumption @ 100% PRP	56 l	
Consumption @ 75 % of PRP	40 l	
Consumption @ 50 % of PRP	29 l	
Consumption @ 25 % of PRP	17 l	
Battery voltage	24 V	
Battery	2 x 140 Ah	

	Standard scope of supply	
Engine		
	4-stroke diesel engine	
	Engine harness	
	Radiator with fan	
	Air filter	
	Intercooler	
	Turbocharger (for turbocharged)	
	Charging alternator	
	Oil cooler	
	Oil filter	
	Fuel filter	
	Fuel supply pump	
	Oil draining valve	
	Starter	
Alternator		
	Self regulation system	
	Self excitation system	
	Synchronous	
	Single bearing	
	Protection IP 21	
	Automatic voltage regulator	
	Brushless	
	Flexible connection disk + housing	
Base frame		
	Steel base frame	
	Flexible antivibration mouinting	
	Integrated fuel tank	
	Fuel level sensor	
a	Fuel filling cap with ventilation	
Starting acumulator		
Counter flange, sealing, set of coonection material		
Initial filling of oil and coolant		
Standard facto	•	
Operation and maintenance manual		

Engine details	
Prime power - PRP	216 kW
Standby power - ESP	238 kW
Intake	turbocharged with intercooler
Speed governor	electronic
Cylinders	6L
Displacement	8,7 dm3
Air requirement for intake	20 m3/min
Air requirement for cooling	280 m3/min
Max. back-pressure at intake	5 kPa
Thermal power - cooling	130 kW
Thermal power - radiated	34 kW
Exhaust gas flow	34 m3/min
Max. back-pressure at exhaust	10 kPa
Max. exhaust temperature	488 °C
Performance class	G 3
Specific fuel consumption	196 g/kWh
Engine oil volume	28
Coolant volume	58 I

Available optionals	
Control panel	MP Manual
	MP Automatic
	MP Parallel
	MP ATS
Canopy 95LWA type [LWA / dB(A)]	95 / 70 @ 7 m
Canopy 90LWA type [LWA / dB(A)]	90 / 65 @ 7 m
Container	20'
Industrial exhaust silencer -20 dB	DN 125
Residential exhaust silencer -30 dB	DN 125

Basic options		
Retention bath		
Increased fuel tank	1500 l	
Increased IP Protection		
Front air output for canopy		
Electronic speed governor		
Homologized chassis for road transport		
Separate storage tank		
Automatic fuel filling device (AFD)		

Many more other options availiable





MARTIN POWER

MP 250 I

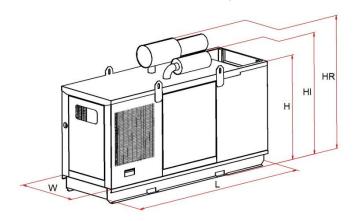
Canopy - type 95 LWA

Side and back doors with lockers

Side and/or back air inlet with jalousies

Top air outlet

•		
Possition of exhaust silencer	in the canopy	
Canopy colour: top RAL 3000 / bottom RAL 9005		
Length (L)	3500 mm	
Width (W)	1340 mm	
Height (H)	2085 mm	
Height with industr. silencer (HI)	-	
Height with resid. silencer (HR)	-	
Weight without control panel and exhaust silencer	2230 kg	





- TBD To be defined later
- All pictures are for informational purposes only
- We reserve the right to change the specification without notice

TTS Martin, s.r.o.



Canopy - type 90 LWA

Side and back doors with lockers

Side and/or back air inlet with jalousies

Top / side air outlet

Canopy colour: top RAL 3000 / bottom RAL 9005

Retention bath

Exhaust silencer inside of canopy	
Length (L)	3650 mm
Width (W)	1100 mm
Height (H)	1900 mm
Weight without control panel and exhaust silencer	2291 kg

